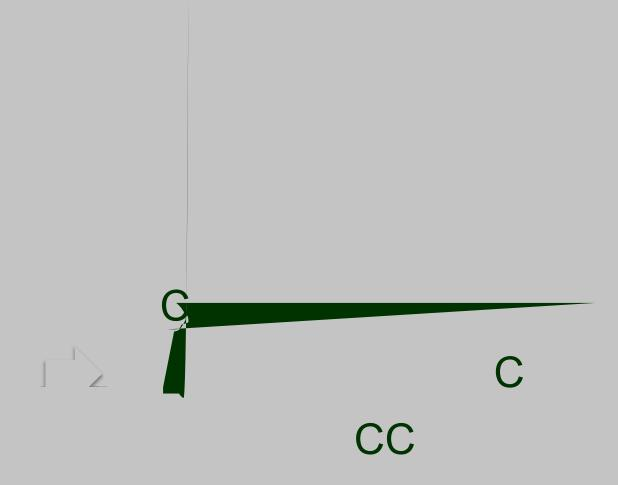


. /010"2(324(5\$\$6(74#06"'8(9"3'4

! "#\$%##"& '()&* "\$#

- PUSF Overview
- Comparative University Funding
- Detailed Funding Categories
- Future HECC initiatives

| Sports Lottery | \$457k | \$457k | \$515k | \$1.1M | \$457k | \$515k | \$581k | \$4.1M |
|----------------|---------|---------|----------|---------|---------|---------|---------|----------|
| | \$20.8M | \$29.0M | \$211.3M | \$97.6M | \$21.9M | \$72.4M | \$25.5M | \$478.7M |



```
3-
  19: O
                                          - 60%
F 19:
                                    (SCH) - 40%
                S
                        C
                              Н
C
                (B
                                       1990
S
                   : E
     (STE II, H
                                 Ε
                         В
          2020
```

O

UNIVERSITY OF OREGON

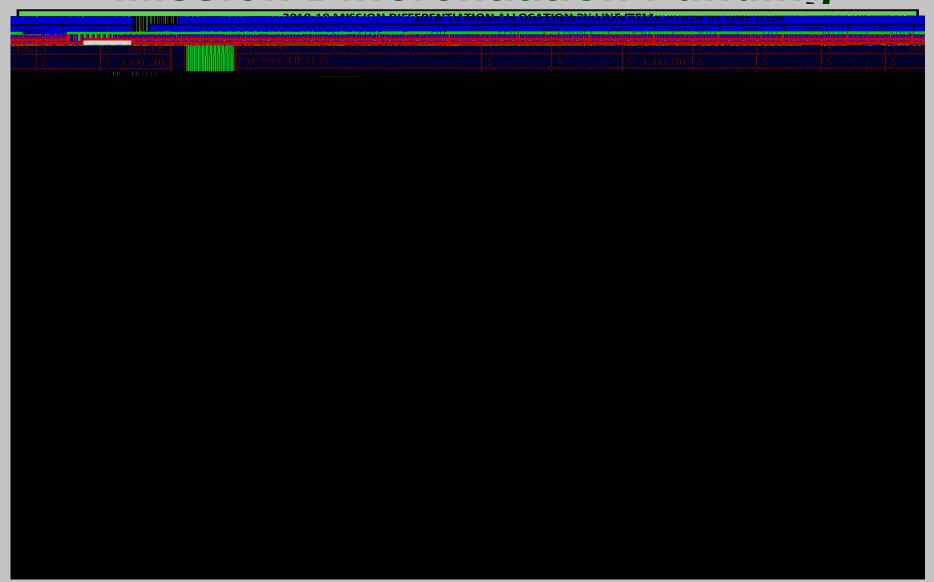
| 201 | | | | | | | | |
|---|--------|--------|---------|---------|--------|---------|---------|----------|
| Fundable Students | 1,547 | 2,136 | 18,249 | 15,393 | 2,383 | 12,825 | 3,404 | 55,937 |
| Enrollment Based Funding | \$3.3M | \$5.5M | \$42.6M | \$33.4M | \$5.1M | \$26.6M | \$7.2M | \$123.6M |
| Outcomes Based Funding | \$5.4M | \$8.6M | \$61.7M | \$53.8M | \$7.6M | \$38.0M | \$10.2M | \$185.4M |
| Total Activity & Outcomes Based Funding | | | | | | | | |
| | | | | | | | | |
| | | | | | | | | |

PUSF Overview

Mission Differentiation Funding

| FY2019 | EOU | OIT | OSU | PSU | SOU | UO | WOU | Total |
|----------|---------|--------|---------|--------|--------|--------|--------|---------|
| M | \$1.1M | \$5.4M | \$11.7M | \$2.3M | \$710 | \$2.5M | \$533 | \$24.2M |
| R a | \$10.2M | \$7.2M | \$2.8M | - | \$7.1M | - | \$5.9M | \$33.1M |
| R a | \$91 | \$90 | \$3.0M | \$950 | \$138 | \$1.9M | \$212 | \$6.4M |
| D a C | | | | | | | | |
| | | | | | | | | |

Mission Differentiation Funding



Other Operating Funds (Outside of PUSF)

Sae Program F nding

| 2018-19 PUBLIC UNIVERSITY STATE PROGRAMS | | | | | | | | |
|--|--|-----|--|--|--|--|--|--|
| EOU OIT OSU PSU SOU UO WOU Total | | | | | | | | |
| | | 1 . | | | | | | |

13.557.493 \$ 5.116.991 \$ 201.592 \$ 2.819.663 \$ 292.867 \$ 23.260.313 Total \$ 170.451 \$ 1,101,256 \$


O

UNIVERSITY OF OREGON

- State Programs: largely non-academic programs at public universities focusing on a public university's public service mission.
- Statewide Public Service Programs: three programs at Oregon State University
 - Agricultural Experiment Station
 - Extension Service (also including Lottery Funds for the voterapproved Outdoor School Program)
 - Forest Research Laboratory

UNIVERSITY OF OREGON


State Wide Public Service Program Funding (Hosted at OSU)



! "#\$%&! '\$%(")*+&, -*./& 0!-"/).\$&12&345,6

! "#\$#%&'()*(\$+,-&&.\$(*%./&O)O1\$2\$3%+42&5()*(\$+,&\$#& 567.42&6048%(,4#4%,&9)26,40*&)O&\$&567.42&6048%(,4#/:,&567.42&6,40*&),%(842%&+4,,4)O;

! " # \$%&%"() *+, -() *&.('/+01-2(-3



Farancine of minutatives

Ta F c a c d FY2020 c d c a c